
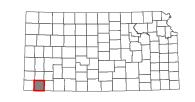
Reported Groundwater Use

Average 2003-2012 reported water use, annual groundwater diversion totals by section

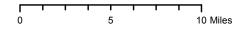
		Average 2003-2012	2 reported water	use, annual ground	iwater diversion to	bials by section		
S	T30,S	T30S	T30S	T30S	T30S	T30S	T30S	T30S
N	R40W	R39W	R38W	R37W	R36W	R35W	R34W	R33W
T31S ₹41W		Stevens					Seward	
	T31S	T31S	T31S	T31S	T31S	T31S	T31S	T31S
	R40W	R39W	R38W	R37W	R36W	R35W	R34W	R33W
T32S 41W								
	T32S	T32S	T32S	T32S	T32S	T32S	T32S	T32S
	R40W	R39W	R38W	R37W	R36W	R35W	R34W	R33W
-33S 41W								
	T33S	T33S	T33 S	T33S	T33S	T33S	T33S	T33S
	R40W	R39W	R38W	R37W	R36W	R35W	R34W	R33W
34S 41W								
	T34S	T34S	T34S	T34S	T34S	T34S	T34S	T34S
	R40W	R39W	R33W	R37W	R36W	R35W	R34W	R33W
35S	T35S	T35S	T35S	T35S	T35S	T35S	T35S	T35S
1W	R40W	R39W	R38W	R37W	R36W	R35W	R34W	R33W

Average reported water use (Acre-Feet)





Ν





Kansas Department of Agriculture Division of Water Resources February 16, 2016